



1) Draw pictures of objects related to standing and sleeping line with crayon colours in your English notebook.

For example: ruler



2) Recite rhyme Twinkle- Twinkle and Hear My Prayer with actions.



हिंदी ग्रीष्मावकाश गृह कार्य कक्षा - बालवाटिका -1

- प्रार्थना और जागो जागो कविता का अध्यास करें।
 अपने दोनो हाथ पर मन पसंद रंग लगाकर कार्यपत्रिका पर हाथ की छाप वनाएं।
 - नोट रंगों की पहचान। सूक्ष्म मोटर कीशल का विकास।



MATHS HOLIDAYS HOMEWORK CLASS: BALVATIKA-I

- 1) Sing and practice counting 1-10
- https://youtu.be/JT0MmZcJ2Vw?feature=shared
- 2) Newspaper crushing activity- Make any object of your own choice by crushing the newspaper.
 - NOTE: a) Improve Hand- Eye co-ordination.
 - b) Development of fine motor skills.





AHPL HOLIDAYS HOMEWORK CLASSS: BALVATIKA-I


- 1) Watch a video of body parts from the link given below:-
- https://youtu.be/ 9UG0g9YOR8?feature=shared
- Record a video introducing yourself in your own voice and send it to the class teacher.
- 3) Make your own table mat on A3 size sheet.



NAME: SUBJECT: ENGLISH

CLASS: BALVATIKA -1 DATE:

TRACE THE LINE AND COLOUR THE PICTURE:






NAME: SUBJECT: ENGLISH

CLASS: BALVATIKA -1 DATE:

COLOUR AND TRACE THE SLEEPING LINE:

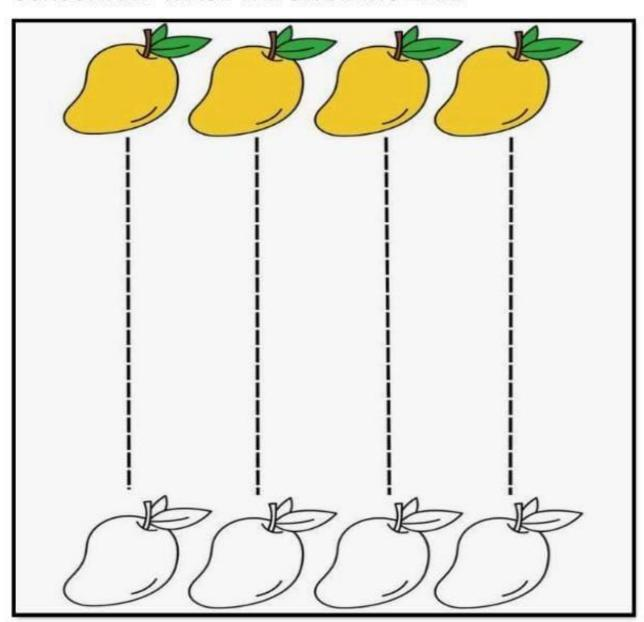




NAME: SUBJECT: ENGLISH

CLASS: BALVATIKA -1 DATE:

COLOUR AND TRACE THE STANDING LINE:

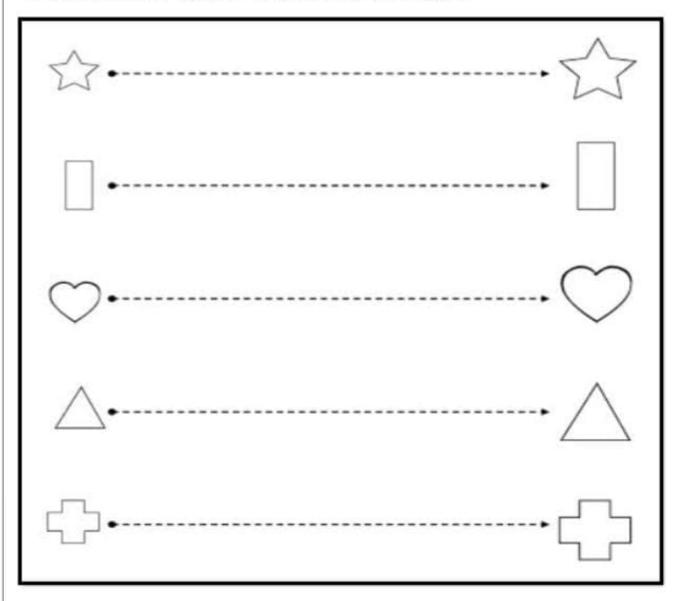




NAME: SUBJECT: ENGLISH

CLASS: BALVATIKA -1 DATE:

COLOUR AND TRACE THE SLEEPING LINE:

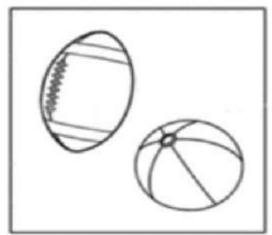





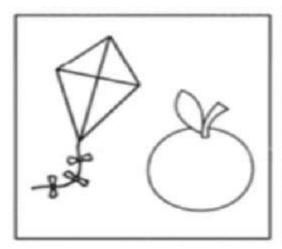
NAME: SUBJECT: MATHS


CLASS: BALVATIKA -1 DATE:

COLOUR THE CIRCLE FROM EACH BLOCK:











NAME: SUBJECT: MATHS


CLASS: BALVATIKA -1 DATE:

COLOUR THE BIG OBJECT WITH RED AND SMALL OBJECT













NAME: SUBJECT: MATHS

CLASS: BALVATIKA -1 DATE:

COLOUR, COUNT AND TRACE THE NUMBER 1:

